
LIVE LOVE SOUTH YARRA



2 CLAREMONT STREET

LIVE WHERE YOU FEEL MOST ALIVE AND LOVE VERY MINUTE OF IT. ELLA PLACES YOU IN THE **COSMOPOLITAN HEART** SOUTH YARRA -A PLACE YOU CAN NOW CALL HOME.



ENJOYING EXHILARATING VIEWS ACROSS MELBOURNE AND CONNECTING YOU WITH THE VERY BEST THAT THE CITY HAS TO OFFER, ELLA IS WHERE YOU BELONG. TAKE IT ALL IN AT GROUND LEVEL AND WHEN YOU'RE DONE, RETREAT TO YOUR 1 OR 2 BEDROOM PERSONAL SANCTUARY IN THE SKY.

SUPERB1&2 BEDROOM RESIDENCES WITH SUPERIOR APPOINTMENTS.

1L

Sip a classic red from your integrated wine rack while cooking in style using only quality European Miele kitchen appliances. Afterwards, you can enjoy a nightcap from the dry bar. Ella delivers impeccable quality at every turn – European oak timber floors, wool blend carpets and integrated dishwasher as standard, with a choice of interior layouts to suit your personal style.



ENTERTAIN FRIENDS WHILE TAKING IN THE SUNSET FROM YOUR PRIVATE BALCONY.

Catch up on work at your dedicated study nook, complete with high-speed fibre-optic broadband access. Or cosy up on a cold winter's day in front of your very own fireplace. Ella is designed with flexible living in mind.



BE REJUVENATED IN DAY SPA INSPIRED BATHROOM LUXURY.

m)

1.1

1

+ +

Wake each morning to the immersive experience of your overhead rain shower, surrounded by a wonderful combination of natural stone and smoked glass.



Integrating a beautiful mix of high-end fittings, fixtures and finishes, Ella balances refined luxury with contemporary cool – the perfect space to call home. Each of Ella's 1 and 2 bedroom residences have been purposefully designed to make returning home each day an experience in itself – one that leaves you feeling refreshed and renewed.

LIVING & INTERNAL

FLOORING

European Oak timber strip flooring (to living, kitchen, entrance and hallway).

CARPETS

Godfrey Hirst wool blend carpets (to bedrooms with underlay).

FIREPLACE

Built-in bioethanol fireplace with custom stone accent joinery.

WALLS Plasterboard with square set cornice throughout.

PAINTING

Flat acrylic to ceilings (standard ceiling white). Washable flat acrylic to walls (Dulux Beige Royal Quarter). Satin enamel finish to internal doors and skirting/architraves.

INTERNAL DOORS Flat panel doors with square chrome hinges.

ENTRY DOORS Flat panel fire / smoke doors.

DOOR HANDLES

Designer satin chrome door hardware. HEATING/COOLING

LG Artcool wall mounted unit to main living area. LIGHTING

Feature track lighting to living/dining area. Low voltage downlights to hallways, bedrooms & bathrooms Radiant heat globe to bathroom.

BALCONY Porcelain floor tiles to balcony.

KITCHEN

BENCH Caesarstone 40mm square edge bench top.

JOINERY Flat panel two-pack paint finish with timber veneer feature cupboards and custom designed wine storage.

SPLASHBACK Smoked glass panel splashback. SINK Stiele stainless steel undermount sink.

TAPWARE Designer chrome gooseneck mixer.

СООКТОР Miele stainless steel gas hotplate KM2012G.

OVEN Miele stainless steel underbench oven H4212B.

RANGEHOOD Miele stainless steel undermount rangehood DA2050.

DISHWASHER Miele fully integrated dishwasher G4570SCVi.

BATHROOMS & ENSUITES

FLOORING

Porcelain floor tiles. WALL FINISH Smoked glass panels to bathroom walls.

Recessed full length stone vanity shelf. JOINERY

Timber veneer with clear two-pack paint. Built-in shaving cabinet with mirror doors.

SHOWER Tiled shower base with chrome waste trap.

SHOWERSCREEN Open frameless single sheet clear glass (floor to ceiling).

BASIN Porcelain basin with chrome pop up waste in white.

TAPWARE Dorf chrome basin and shower mixers. Designer chrome rain shower rose.

TOILET Porcelain suite with soft close lid in white.

LAUNDRY & **OTHER INCLUSIONS**

TROUGH Skinny Mini 32L stainless steel inset trough.

TAPWARE Phoenix chrome mixer tap.

WASHING MACHINE

HOT WATER TECHNOLOGY

SECURITY

Swipe pass residents access to all common areas. Deadlocks to all individual residences.

EXTERIOR Pre-cast concrete with paint and rendered walls, clear tinted glass. Alucobond and CFC claddina. Glass and solid balustrades.

WINDOWS Aluminium frame windows.

LIFTS

ENTRY


Architecturally designed residential lobby/entry.

STRUCTURE requirements.


> CAR PARKING AND STORAGE Selected residences include secure car park and storage space. Car and generous storage spaces are also available to purchase separately.

ENVIRONMENTALLY SUSTAINABLE DESIGN & INCLUSIONS

6 star energy efficiency rating. Rainwater harvesting and water efficient fixtures. Gas boosted solar hot water. Thermally efficient glazing. Energy efficient appliances and lighting. Best practice urban stormwater quality system. Visitor and resident bicycle facilities.









Phoenix chrome trade stops for washing machine.

Common gas boosted solar hot water service.

Video intercom with entry door release. NBN compliant fibre optic cabling installed. Provisions for pay TV & high-speed internet access.

Full lift access to all levels including basement.

Reinforced concrete super structure. Fire and sound rated to exceed Building Code of Australia



Perfectly positioned to take advantage of all that South Yarra has to offer, Ella connects you with a world of culture including famous restaurants, cafes, theatres and international retail stores – all less than a minute's walk from your new home.

Satisfy your inner gourmet with a trip to the Prahran market. Stroll to the MCG and catch a game. Enjoy a bike ride along the iconic Yarra River or a workout at any of the many local gyms and swimming pools. The possibilities are endless. Surrounded by quality schools, beautiful parks, convenient transport links and Melbourne's leading sports & entertainment precinct, Ella delivers a truly enviable style of living.

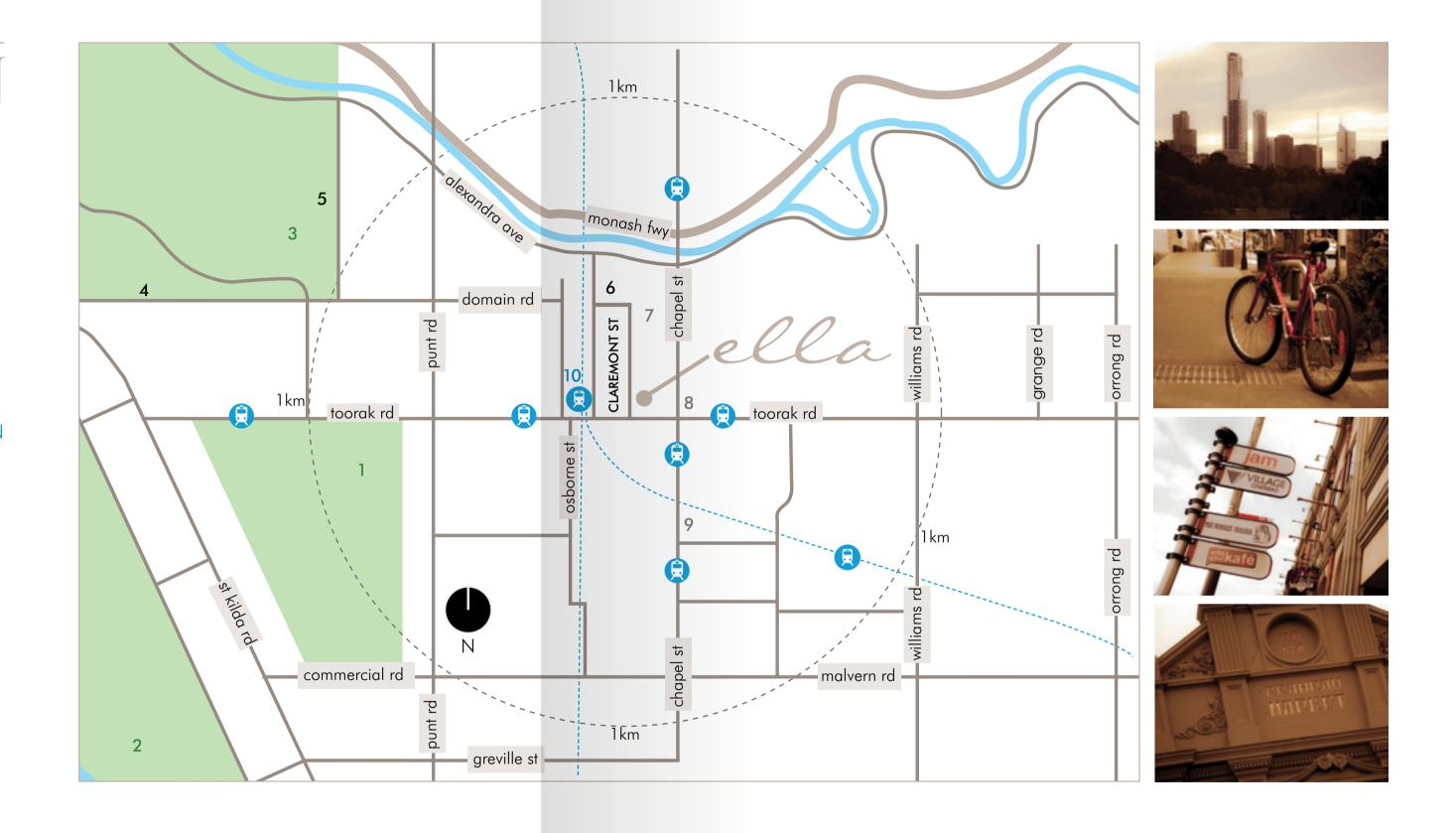


PERFECTLY POSITIONED TO TAKE ADVANTAGE OF ALL THAT SOUTH YARRA HAS TO OFFER.





LOCATION
1. FAWKNER PARK
2. ALBERT PARK LAKE
3. ROYAL BOTANIC GARDENS
4. MELBOURNE GRAMMAR
5. MELBOURNE GIRLS GRAMMAR
6. MELBOURNE HIGH SCHOOL
7. SOUTH YARRA SPORTS CENTRE
8. COMO CENTRE
9. JAM FACTORY
10. SOUTH YARRA RAILWAY STATION
TRAIN STATION
TRAM LINE





CURRENT PROJECTS (UNDER CONSTRUCTION)

Cumulus Apartments & Penthouses 6 Lisson Grove, Hawthorn

Galleria Apartments 39 Riversdale Road, Hawthorn

Canvas Apartments 11 Berkeley Street, Doncaster

Evion Apartments 12 Auburn Road, Hawthorn

Madison Apartments 91 Tram Road, Doncaster

Viridian Apartments 885 Doncaster Road, Doncaster

Acadia Apartments 767 Doncaster Road, Doncaster

NineTwoEight 928 Doncaster Road, Doncaster









Clever architecture is at the heart of what we do. We integrate spaces intelligently to maximise light and function. We use warm and inviting materials that create a natural sense of comfort and wellbeing. And we offer beautiful fittings and fixtures that exude luxury while being a joy to use – each element complementing the next to amplify the experience of living every day.

We strive to deliver a product that surpasses all expectations. And our measure of quality is simple. Every residence we create must be finished to the same high standards we would demand for our own homes. It's this approach that sets us apart and continues to drive our ongoing success.

Peter Sgourakis draws from over 30 years of experience in residential architecture of the highest calibre. He is guided by an uncompromising ability to bring together intimate living spaces and iconic architecture. Inhabit Design is a vibrant Melbourne studio specialising in sophisticated residential developments that enrich the lives of people through smart design. The Inhabit team works intimately with Spec Property Developments to bring unrivalled personal touches and outstanding quality to every project.



-EVOLVE through design

Spec Property Developments and Evolve Construction continue to build an outstanding reputation as a leading boutique developer of high end residential projects. An uncompromising commitment to quality is part of our DNA and drives our approach to creating highly sought after properties.

BEAUTIFUL BY DESIGN.

Ella has been brought to life through the unique collaboration of Peter Sgourakis Architects and Inhabit Design.





2 CLAREMONT STREET SOUTH YARRA

WWW.ELLASOUTHYARRA.COM.AU

While all reasonable care has been taken in the preparation of this brochure and the particulars contained herein, purchasers must rely upon their own enquiries and inspections. This brochure is provided for information purposes only and does not form part of the Contract of Sale. No liability is accepted for any direct or consequential loss or damage arising out of any reliance upon this brochure. Illustrations and photographs are for presentation purposes and are to be regarded as indicative only.